

Roamer 460 SMART 3

12.8V 460AH 250A LiFePO4

The Roamer 460SMART3 is a typical rectangular format battery with 460Ah capacity at 12V. Designed for extremely large energy storage applications but in a single battery, far exceeding energy storage capacities that are practical using lead acid chemistries.

For more information, visit www.roamer.com/products/460smart

General Description

All Roamer batteries utilise Lithium Iron Phosphate (LFP or LiFePO4) cell chemistry combined with an intelligent, wireless connected Battery Management System (BMS). Roamer only use Grade A cells direct from the manufacturer, matched at the factory to ensure coherent operation and maximise service life and safety. The batteries are constructed around a custom fabricated steel chassis which supports and protects the cells from mechanical impacts and vibration and facilitates high levels of serviceability, ensuring that our batteries can be upgraded or serviced to maximise the service of the product.

Fire retardant materials including fibreglass resin panels and high-density carbon-impregnated EVA foam are used to provide high quality electrical and thermal insulation, and mechanical protection. All batteries are fitted with female M8x1.25 terminals with large contact surface area. All batteries have multi-layered safety features as standard including over and under voltage, over and under temperature for both charge and discharge, short circuit detection, cell balance monitoring and more. High specification components are used to provide passive protection from accidental extremely DC overvoltage, reverse polarity, and momentary overcurrent.

PRODUCT FEATURES

- 460Ah capacity at 12.8V.
- Intelligent cell balancing up to 3A.
- Grade A CATL Prismatic LFP cells.

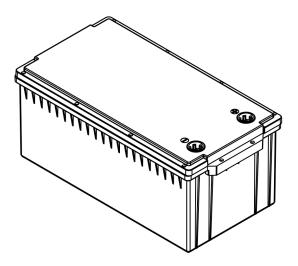
- Up to 250A continuous discharge (3.2kW).
- Supports up to 2 batteries in series and 4 batteries in parallel for increased capacity, current delivery, voltage, or supply redundancy.
- Discharge between -20 $^\circ\text{C}$ and 60 $^\circ\text{C},$ charge between 0 $^\circ\text{C}$ and 60 $^\circ\text{C}.$

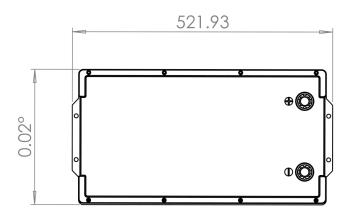


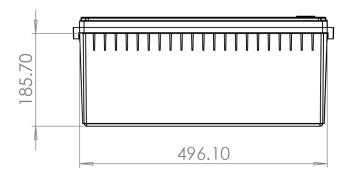


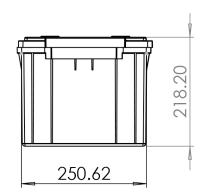
Battery Dimensions

Unless otherwise indicated all linear dimensions are provided in mm and all angular dimensions are in degrees. Dimensions subject to manufacturing variation. Products may vary from those illustrated. This drawing is subject to change without notice.











Battery Specification

	Identifier	Min	Typical	Max	Unit
Nominal Voltage	V _N	-	12.8	-	V
Nominal Capacity	C _N	-	460	506	Ah
Energy Capacity	E _N	-	5888	-	w
Cell Chemistry	-	-	LFP	-	-
Cell Type	-	-	Prismatic	-	-
Cell Capacity	C _c	230	230	-	Ah
Cell Configuration	-	-	4S 2P	-	-
Pack Internal Resistance	R	-	-	20	mΩ
Parallel Limit	N _P MAX	-	-	4	-
Series Limit	N _s ^{max}	-	-	2	-
Cycle Life at 50% DoD	-	-	6500	-	-
Cycle Life at 80% DoD	-	-	3500	-	-
Cycle Life at 100% DoD	-	-	2000	-	-

Physical Specification

	Identifier	Min	Typical	Max	Unit
Length	L	-	521	-	mm
Width	L _w	-	268	-	mm
Depth	L _D	-	218	-	mm
Mass	М	-	38	-	kg
Case Type	-	-	ABS Serviceable	-	-
Terminal Type	-	-	M8 Female	-	-
Terminal Torque Rating	T _{MAX}	9	10	11	Nm
IP Rating	-	-	IP54	-	-



Charging Parameters

	Identifier	Min	Recommended	Max	Unit
Battery Safe Voltage	V _{BS}	10	-	14.6	V
Battery Working Voltage	V _{BW}	10.8	-	14.2	V
Nominal Cell Voltage	V _{CN}	2.8	-	3.7	V
Absorption Voltage	V _{CA}	-	14.2	14.6	V
Float Voltage	V _{CF}	-	13.5	-	V
Maintenance Voltage	V _{cs}	-	13.2	-	V
Charge Current Limit	Ι _c	5	-	250	А
Recommended Charge Rate	R _c	-	-	0.5	٠C
Charge Temperature	T _c	0	-	60	°C
Charge Current >25°C	I _{CMAX} ²⁵	-	-	230	А
Charge Current @ 10°C	I CMAX	-	-	92	А
Charge Current @ 5°C	I _{CMAX} 5	-	-	46	А
Charge Current < 0°C	I _{CMAX} 0	-	-	0	А
Charge Current < -20°C	I_ ⁻²⁰	-	-	0	А

Discharging Parameters

	Identifier	Min	Recommended	Max	Unit
Peak Discharge Current	I _{CP}	0	-	250	А
Continuous Discharge Current	I _{cc}	0	-	250	А
Recommended Discharge Rate	R _D	-	-	0.5	·C
Discharge Temperature	T _D	-20	-	60	°C

Storage Parameters

	Identifier	Min	Recommended	Max	Unit
Recommended Storage Temperature	Τ _s	10	-	35	°C
Recommended Storage SoC	S _s	30	50	80	%
Recommended Storage Voltage	V _s	13	13.2	13.25	V



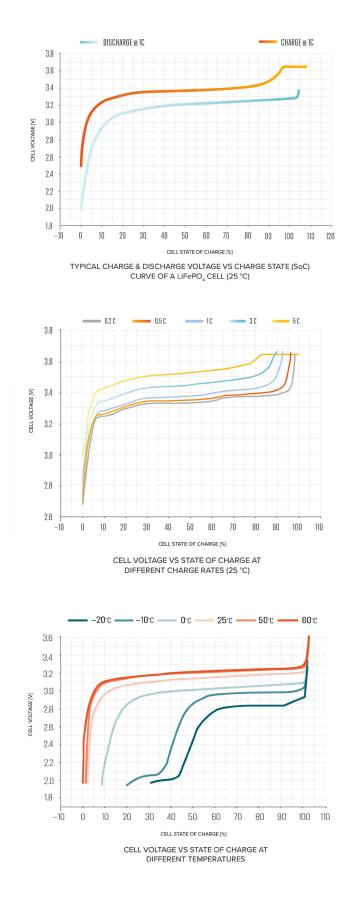
BMS Parameters

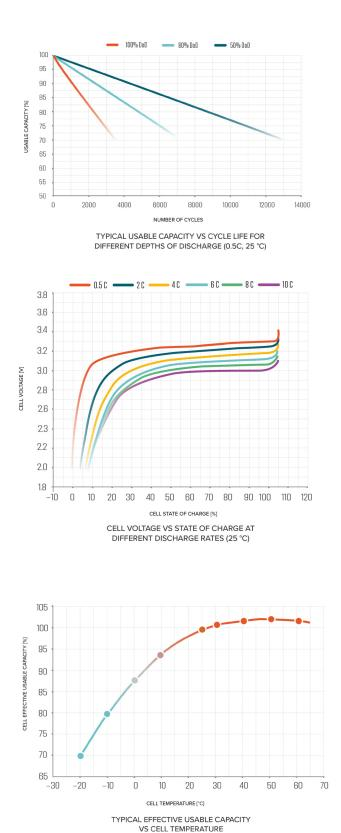
	Identifier	Min	Typical	Max	Unit
Cell Overcharge Detection Voltage	V _{COD}	-	3.65	-	V
Cell Overcharge Release Voltage	V _{COR}	-	3.4	-	V
Pack Overcharge Detection Current	I _{BOD}	-	250	-	А
Pack Overcharge Release Current	I _{BOR}	-	0	-	А
Overcharge Detection Time	t _{op}	-	1	-	s
Cell Undercharge Detection Voltage	V _{CUD}	-	2.5	-	V
Cell Undercharge Release Voltage	V _{cur}	-	2.7	-	V
Undercharge Detection Time	t _{ub}	-	1	-	s
Cell Balance Transfer Current	I _{CB}	-	3	-	А
Cell Balance Trigger Delta Threshold Voltage	V _{CBD}	-	0.1	-	V
Short Circuit Detection Current	I _{SCD}	-	2000	-	А
Short Circuit Protection Release Current	I _{SCR}	-	0	-	А
Short Circuit Detection Time	t _{sc}	-	400	600	μs
Charge Temperature Protection	T _{CPD}	0	-	60	°C
Charge Temperature Protection Release	T _{CPR}	5	-	55	°C
Discharge Temperature Protection	T _{DP}	-20	-	-15	°C
Discharge Temperature Protection Release	T	60	-	55	°C
BMS Working Current Consumption	I _{WRK}	-	20	-	mA
BMS Standby Current Consumption	I _{STBY}	-	800	-	μΑ



Battery Characteristics

The following graphs demonstrate the operational characteristics of LiFePo4 cells under a variety of conditions. Many factors play a role in the exact capacity, performance, lifetime and safety of a lithium battery so every installation varies depending on the exact setup and use case. These serve only as a guide and do not reflect the exact characteristics of any individual battery.







Document Information

Document Version	Release Date	Status	Change Notice
1.0	11/12/2022	Release	Initial issue
2.0	16/08/2023	Release	Major revision

All efforts have been made to ensure the data in this datasheet are correct and up to date. Roamer Batteries constantly monitor product documentation for inaccuracy and routinely update documentation to reflect the most accurate information available. This version of the document supersedes and replaces all information supplied prior to the publication hereof.

This page is left unintentionally blank.

Roamer reserves the right to change the contents of this document without prior notice. Roamer, the Roamer Logo, and any other marks are trademarks of Roamer Batteries Ltd. or its subsidiaries. For more information, see Roamer.com. Other names and brands may be claimed as the property of others. ©2023 Roamer Batteries Ltd. All rights reserved. Products may vary slightly from those pictured.